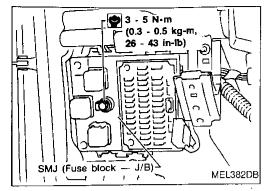
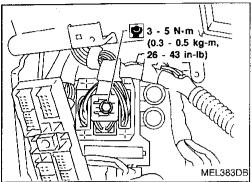
## SUPER MULTIPLE JUNCTION (SMJ)





#### **INSTALLATION**

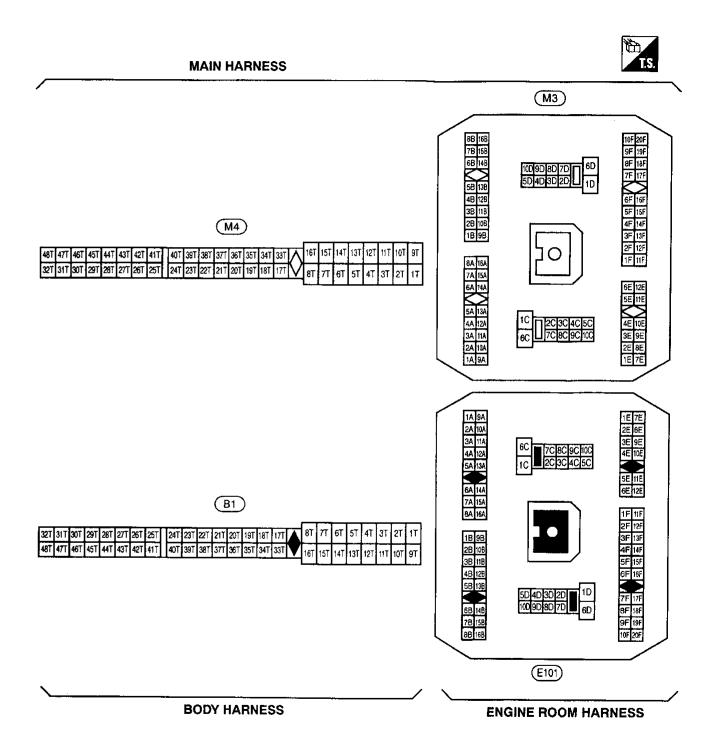
To install FUSE BLOCK (J/B) and SMJ, tighten bolts until orange "fulltight" mark appears and then retighten to specified torque as required.

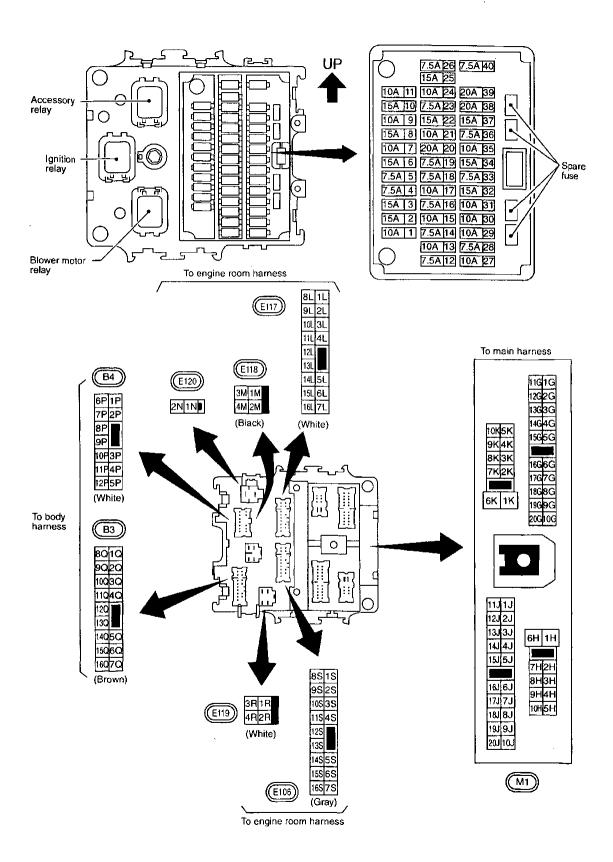
**ഈ**: 3 - 5 N⋅m

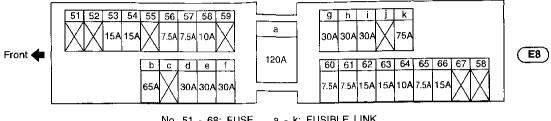
(0.3 - 0.5 kg-m, 26 - 43 in-lb)

**CAUTION:** 

Do not overtighten bolts, otherwise, they may be damaged.



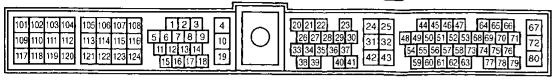




a - k: FUSIBLE LINK No. 51 - 68: FUSE

MEL760H

## ECM (ECCS CONTROL MODULE) (F101)





TCM (TRANSMISSION CONTROL MODULE) (F103)

				_	_	_				_	الب		ıĿ							_	_				
1	2	3	4	Τ	9	10	11	12	13	14	15	0	23	24	25	26	27	28	29	30	31	32	33	34	35
5	6	7.	8	Г	16	17	18	19	20	21	22														48
=																									



**ABS CONTROL UNIT** 

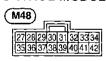
(E114)

_	_					_					_													-	_=						
	L	1. L	2	3 F	4	5	6	7]{	3 [ 9	9 1	O 1	11	2[1	31	41	51	61	71	81	92	02	11	22	23	24	1 2	5 2	6 2	7 28	7	
		29	30	31	32	33	34	35	36	37	38	39	40	41	42	43	44	45	46	47	48	49	9 (	50	51	52	53	54	55	1	
					56	57	58 59	60	61	62	63	64	65	66	67	68	69	70	71	72	73	74	75	76 7	7 78	79	80 B	82	83		



#### **BCM (BODY CONTROL MODULE)**









#### A/C AUTO AMP.







AIR BAG DIAGNOSIS SENSOR UNIT (Z4)



